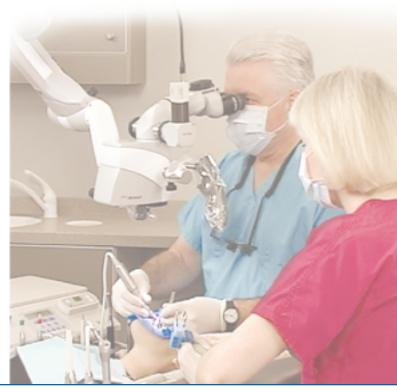


How to Order: Place orders by phone, fax or internet with a credit card, or by mail with a check or credit card. Orders are shipped within 5 business days.

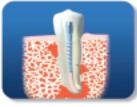
DVD SERIES	QTY	EACH	TOTAL
The Complete Retreatment Series (all 4 DVDs listed below)		\$495	
Nonsurgical Retreatment: Disassembly & Missed Canals, Quality & Profitability		\$139	
Nonsurgical Removal of: Gutta Percha, Silver Points, Carriers & Paste Fillers		\$139	
Nonsurgical Removal of: Posts & Broken Instruments		\$139	
Management of: Blocks, Ledges, Transportations & Perforations		\$139	
(Available only in DVD format) +California shipments only - 7.75%		Subtotal	
		Sales Tax+	
USA: \$10.00 Orders totaling \$200 or less \$15.00 Orders more than \$200	Shipping	& Handling*	
Canada: \$15.00 Gruers more than \$200		TOTAL	
CREDIT CARD NUMBER		EXPIRATI	ON DATE
NAME ON CREDIT CARD SIG	NATURE		
PLEASE PRINT OR ATTACH BUSINESS CARD			
NAME		)GI	P OENDO
ADDRESS			
CITYSTATE	ZIP		
COUNTRYEMAIL			
PHONE FAX			



# Ruddle on retreatment











### **A DYNAMIC NEW DVD SERIES**

The purpose of this DVD series is to powerfully demonstrate nonsurgical retreatment techniques you can utilize to resolve frequently encountered endodontic problems.

## About This Series

This series is intended to be an endodontic retreatment reference. Video retreatment reje.
Techniques are demonstrated utilizing 3-D graphics and animation, plastic models, extracted teeth and operatory patients. All scenarios are created with every effort to duplicate the precise conditions commonly encountered in your everyday practice.



Series running time: 300 min. Each DVD: 75 min.

#### **Nonsurgical Retreatment: Disassembly & Missed** Canals, Quality & **Profitability**

- · The rationale for nonsurgical endodontic retreatment
- Instruments and techniques for the removal of restorative dentistry
- · Learn how to identify and treat frequently missed canals
- Patient communication, teamwork, scheduling and fees



**Nonsurgical Removal of: Gutta Percha, Silver Points Carriers & Paste Fillers** 

- Experience the use of digital radiography, ultrasonics, microscopes, and rotary instruments
- Implement the techniques for safe and efficient removal of obturation materials
- · Integrate the latest "tips" to make removal procedures easy
- . Discover the 5 steps to mastery



**Posts & Broken** Instruments

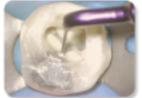
- Quickly and safely remove the commonly placed core materials
- Successfully eliminate various post types
- Effectively retrieve instruments separated deep and around curvatures
- · Powerfully view ultrasonics and the post & instrument removal systems in action




**Blocks, Ledges Transportations & Perforations** 

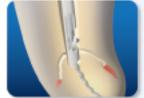
- Move beyond the "block" and negotiate the terminus
- Bypass and eliminate ledges
- · Recognize, avoid and manage transportations
- · Successfully repair perforations utilizing the latest techniques and biocompatible materials













Clifford J. Ruddle DDS FACD FICD

Internationally recognized as a leading expert in clinical endodontics, Dr. Ruddle is acclaimed for his contributions as a clinician, lecturer and writer. He is an Assistant Professor of Graduate Endodontics at Loma Linda University and is an Adjunct Professor of Endodontics at University of the Pacific, School of Dentistry, San Francisco.

Produced and Directed by James Lowe Productions Updates and DVD conversion by Studio 2050